
Presentation Basics

Classroom WithOut Walls



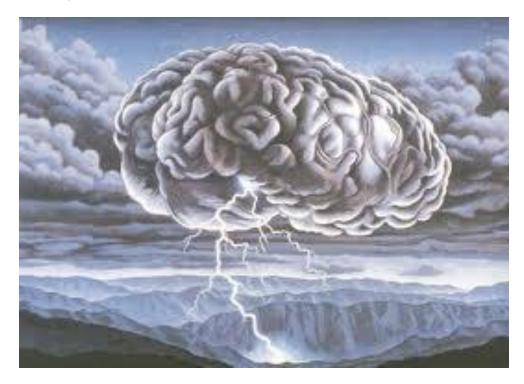
Information

- What Presentation Basics
- Who Students/Audience
- When Until You Learn Different
- Where CWOW Other Classes



Information

- Brainstorm with your class
- 5 parts to a good Presentation



5 Parts

Skyview







Knowledge - How

- Power Point
- Google
- Prezi
- Movie Maker

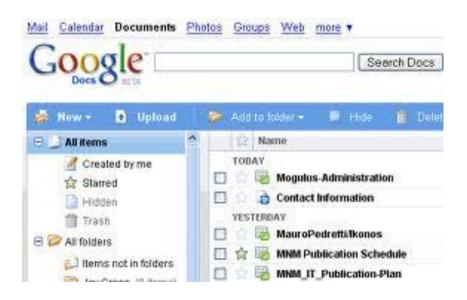








- How Title
 - Presentation
 - For Google docs
 - Text/Content
 - Size
 - Number of words per slide
 - Amount of content on the slide vs. notes
 - Grammar



Pictures

Relevant picture on every slide

- Design
 - Professional
 - Business Like
 - Neat
 - Clean



- Voice
 - Practice
 - Confidence
- If I practice I will be more confident –
- Because I am more confident I will do a better presentation

```
I will practice my modeling technique 2 hours every day
I will practice my modeling technique 2 hours every day
I will practice my modeling technique 2 hours every day
I will practice my modeling technique 2 hours every day
I will practice my modeling technique 2 hours every day
I will practice my modeling technique 2 hours every day
I will practice my modeling technique 2 hours every day
I will practice my modeling technique 2 hours every day
I will practice my modeling technique 2 hours every day
I will practice my modeling technique 2 hours every day
I will practice my modeling technique 2 hours every day
I will practice my modeling technique 2 hours every day
I will practice my modeling technique 2 hours every day
```

How <u>Wordle</u> Prezi



Why do I need to learn presentation basics?

Why do I need to be able to present in front

of people?



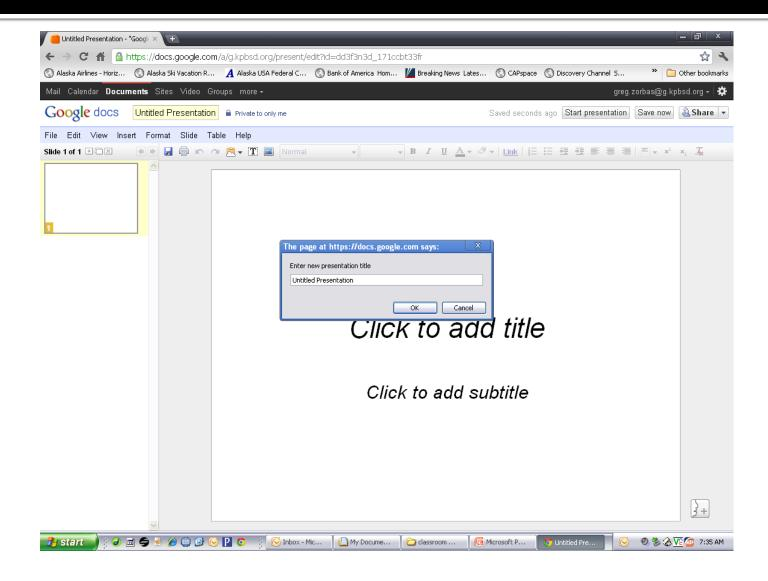


Wisdom

- Application Presentations you do in class.
- Results
 - You will be a better presenter.
 - Better grades in other classes.
 - Better able to communicate at the next level.



Class period - Assignment - Name





Notes Page

